

ASTRA range Air operated double diaphragm pumps





Argal manufactures since 1973 horizontal and vertical centrifugal pumps made of thermoplastic and fluoro polymer chemically resistant materials and its design has been always innovative and appreciated worldwide.

The company complies to the quality system ISO 9001:2000 certified by the Swiss association for quality and Management System SQS belonging to the International Certification IQ Network.

Argal with its new air operated double diaphragm pumps "ASTRA" joints the group of the major European manufacturers of such versatile pumps meant for a broad choice of industries and type of liquids ranging from low to high viscosity, neutral or highly corrosive or even edible (food industry).

PUMPS CONFIGURATION

Pump with reciprocating coaxial chambers with in built valves seats and manifolds located above and below of the chambers (R version, reversible, excluded).

Un balanced air distributor with air spring assisted differential air distributor spool.

Separate pilot spool valve coaxial to the shaft of the diaphragm. (mod. 50C excluded).

Air distributor command reversed at the end of each stroke of the pilot spool valve.

Air flow to diaphragms' pressurisation chambers adjustable. Performance regulation on request from the model 50 and above.

OPERATING PRINCIPLE

Astra pump are double chamber volumetric pumps.

The diaphragms linked by a common shaft move of alternative motion within coaxial chambers and are displaced by pressurised air alternatively delivered to their rear side by an air distributor such that while one diaphragm draws the fluid into one chamber from a common manifold the other diaphragm pumps the fluid from the opposite chamber in to the other common manifold.

SIZES

Depending upon the application we propose different designs for the same pump size aimed to obtain specific benefits like compact dimensions, reduced cost or superior performance.

Currently the range proposed includes the sizes 1/4" - 3/8"- 1/2" - 3/4" - 1" - 11/4" - 11/2" - 2". In the near future we will manufacture the larger sizes 3" and 4".

MAIN CHARACTERISTICS

- Can run dry.
- Dry lift up to 6 m.
- Operates pneumatically. Doesn't need electrical actuators.
- Stall free pneumatic circuit.
- Easy to install.
- Submersible.
- Lube free.
- Adjustable flow.
- Pumps fluids laden with solids.
- Pumps viscous liquids.
- Pumps liquid with low flash point.

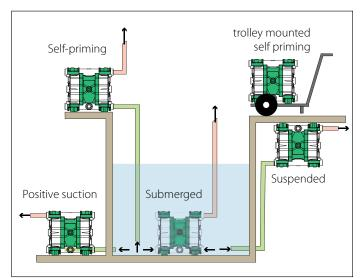


All metallic and plastic standard executions are adequate to operate in environments at risk of explosion classified as "Zone 2" (Series II 3/3GD IIB T 135°C) of European ATEX regulation.

For operations in ATEX areas classified as "Zone 1" (II 2/2gd IIB T 135°C) Argal offers pumps manufactures with conductive parts for all thermoplastic and metallic version.

INSTALLATION

ASTRA AODD pumps can be installed like here illustrated for the operations of transfer, feeding, circulation, injection, emptying, dosage.



In this catalog:

Introductionpage 2-3
DDA 25R – 38R – 50R (1/4" - 3/8" - 1/2")page 4-5
DDA 50C (1/2")page 6-7
Presentation of pumps "Normal" and "Progress".page 8-9
DDA 50 – 75 – 100C (1/2" - 3/4" - 1")page 10-11
DDA 100 – 125 (1" - 11/4")page 12-13
DDA 150 – 200 (11/2" - 2")page 14-15
Presentation ASTRAFOODpage 16-17
ASTRAFOOD - DFA 75 – 125page 18
ASTRAFOOD - DFA 150 – 200page 19
Pulsation dampeners SELENEpage 20-21
General technical notespage 22-23
Main application sectorspage 24

table 1

table 2

MATERIAL OF CONSTRUCTION

Argals' AODD pumps are manufactured either with thermoplastic or metallic materials.

Available thermoplastic materials are glass fibre reinforced polypropylene (GFR PP), and carbon fibre filled polyvinylidene fuoride (CFF PVDF); construction with pure PVDF is available for a restricted range of models.

PP: resists to aqueous solutions of acids alkalis, salts and several organic solvents; is not resistant to concentrated oxidant acids.

PVDF: resists to acids, saline solutions, aromatics hydrocarbons, aliphatic and chlorinates, alcohols and halogens.

Metallic pumps are made of Aluminium e Stainless Steel SUS 316 for industrial use or of electro polished Stainless Steel SUS 316 with clamp connections and compliant to FDA regulations for food application.

CODES AND APPLICATIONS

Code	Pump case material	Characteristics Indications Applications							
WR	GFR - PP	Good chemical resistance (diluted acids) ; max. temperature 75°C							
FC	CFF-PVDF	Excellent chemical resistance (concentrated acids); max. temperature 95°C							
DF	PVDF	Excellent chemical resistance;							
SS	SUS 316	Strong alkali (hydroxides); high Viscosity high temperaturemax.150°C							
AL	Aluminum	Paint, Solvents, various hydrocarbons; low replacement cost in case of abrasion							
SP	SUS 316 polished	Auxiliary services in Food Pharmaceutics and Cosmetic Industries							

CODE AND APPLICATIONS OF WETTED PARTS

Code	Diaphragm	Balls	Ball seats	Application						
HTDZ	PTFE	EPDM	Polyethylene	Abrasion and average chemical resistance						
MTZ	Santoprene®	PTFE	Polyethylene	Depuration (economical alternative to execution 13)						
HTTZ	PTFE	PTFE	Polyethylene	Standard version; Depuration, filtered oil; low noise level)						
HT S Z	PTFE	SUS 316	Polyethylene	Depuration (As execution 13 but with heavy ball)						
MSZ	Santoprene®	SUS 316	Polyethylene	Depuration (economical alternative to 13, mild liquids with presence of solid)						
MDS	Santoprene®	EPDM	SUS 316	Depuration (economical alternative to 13 in presence of solids)						
HT S S	PTFE	SUS 316	SUS 316	Dense fluids; Crude Oil; best dry lift						
M S S	Santoprene®	SUS 316	SUS 316	Dense fluids						
HT T K	PTFE	PTFE	E-CTFE	Excellent chemical resistance; ultra Pure liquids						
HT T S	PTFE	PTFE	SUS 316	Solvents; Inks; paint; enamels						
HTT A	PTFE	PTFE	Aluminum	Economical for pure hydrocarbons						
HTA	Keyflex®	PTFE	Aluminum	Economical for dirty hydrocarbons						
HT T S	PTFE	PTFE	SUS 316 polished	Auxiliary services food and / cosmetic sector						
HT S S	PTFE	SS 316	SUS 316 polished	Auxiliary services food sector / cosmetics; high Viscosity						

Thermoplastic diaphragms

Offer high chemical resistance, abrasion resistance and long life; are made of Keyflex[®], Santoprene[®] and Polyurethane; the broad range of application these materials are adequate to, eases the choice of the correct pump execution.

Elastomeric diaphragms

Deploy blend of rubbers embedding nylon made reinforcing mesh designed to increase their mechanical resistance. Most common elastomeric rubbers are nitrilic (NBR) and ethylene propylene diene monomer (EPDM) based. On request we deliver also fluorinated rubber FKM diaphragms (e.g.: Viton[®]).

PTFE diaphragms

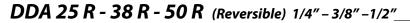
Il PTFE is the fluoro-polymer material with the broadest chemical resistance.


Our PTFE diaphragms are manufactured with a special process to be flexible and resistant.

In our ASTRA pumps the PTFE diaphragm is always backed up by a rear diaphragm of thermoplastic rubber which increases the resistance and its service life.

Keyflex® e Viton® are a trade mark registered by Du Pont and Santoprene® is registered by Exxon Mobil







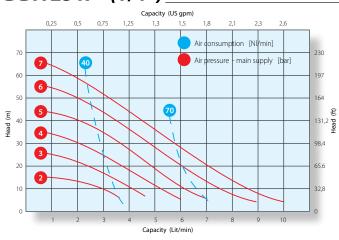
Zone 2 🔀

Only ATEX Zone 2 - Standard connections scheme

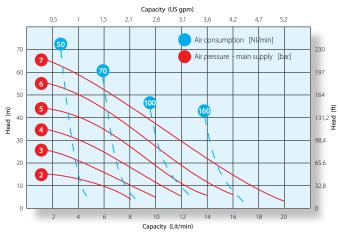
50R 1/2"

ASTRA - AODD Pumps Range

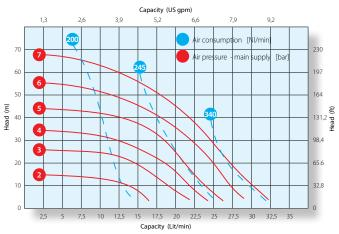
DDA 25 R (1/4")

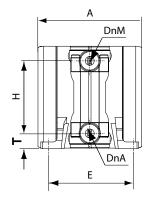


DDA 38 R (3/8")



DDA 50 R (1/2")





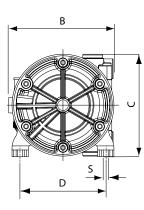


	table 4								
Technical Data									
Max. capacity	10 l/min								
Max. head	70 m								
Air inlet	1/4" BSP								
Suction Lift	5 m								
Max. solids	3 mm								
Max. viscosity (positive suction)	8.000 cP								
Pump Materials									
WR - Polypropylene + glass fibre (GFR-PP)									
FC - Polyvinylidene fluoride + carbon fibre (CF	F-PVDF)								
DF - Polyvinylidene fluoride (PVDF)									
DL - Polyoxymethylene (POMc)									

	table 5									
Technical Data										
Max. capacity	20 l/min									
Max. head	70 m									
Air inlet	1/4" BSP									
Suction lift	5 m									
Max. solids	3 mm									
Max. viscosity (positive suction)	8.000 cP									
Pump Materials										
WR - Polypropylene + glass fibre (GFR-PP)										
FC - Polyvinylidene fluoride + carbon fibre (CF	F-PVDF)									
DF - Polyvinylidene fluoride (PVDF)										
DL - Polyoxymethylene (POMc)										

	table 6									
Technical Data										
Max. capacity	32 l/min									
Max. head	70 m									
Air inlet	1/4" BSP									
Suction lift	5 m									
Max. solids	3 mm									
Max. viscosity (positive suction)	8.000 cP									
Pump Materials										
WR - Polypropylene + glass fibre (GFR-PP)										
FC - Polyvinylidene fluoride + carbon fibre (CF	F-PVDF)									
DF - Polyvinylidene fluoride (PVDF)										
DL - Polyoxymethylene (POMc)										


DIMENSIONS table 7 Plastic Metal WR-DL FC-DF AL SS 25R 38R 50R [mm] 5R 38R 50R 155 155 А 135 135 В С 125 125 D 99 99 112 112 Ε н 93 93 na na S 6 6 Т 16,5 16,5 Peso [kg] 1,5 1 Connections Threads **DnA = DnM** 1/4" 3/8" 1/2" 1/4" 3/8" 1/2"



5

ADC

DDA 50 C (Compact) 1/2"_



This pump size is in large market demand and Argal wants to offer a perfectly balanced solution with a modern pump complete and characterised by high quality and top performances.

PUMP CONFIGURATION

The pumping casings are bolted to the central casing and to the manifolds by stainless steel bolts to assure reliable operation free from losses of pressurized air or fluids.

Valves are integrated in the liquids' chambers to improve

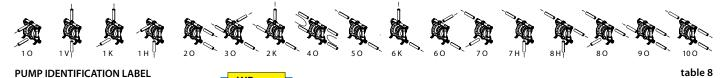
WR Zone 2

dry lift.

The distributor is unbalanced with air spring assisted differential air distributor spool and command spool integrated in the distributor spool.

Zone 2

The original design of the distributor optimizes the performances of the pumps and contributes to the reduction of air consumption. The pump operates also with minimal pneumatic pressure supply. Flow and speed vary adjusting the air flow while the head depends from the pressure of the air supply.



	DDA 50C N G 20																
	MODEL MATERIALS CONNECTIONS																
cob.	COD. attacchi		DISTRIBUTOR	COD.	FLUID	< zone 1	cod.	DIAPHRAGMS	cod.	BALLS	cod.	SEATS	cod.	O-Rings	cod.	ТҮРЕ	SCHEME
Ö	atta	COD		B	CHAMBER	ATEX	U	DIAFTIKAGMIS	Ö	DALLJ	Ŭ	SEATS	Ŭ	C mings	U		COD.
				WR	GFR-PP	х	н	Keyflex®	т	PTFE 2	к	PVDF	D	EPDM	G	Thread BSP	10 1V 7H
				FC	CFF-PVDF	х	м	Santoprene®	S	AISI 316 SS	S	AISI 316	v	FKM	N	Thread NPT	1K 1H 8H
500	1/2″	N	Ctandard	DF	PVDF		D	EPDM	D	EPDM	Α	Alluminum	Ν	NBR	Т	Thread (1)	20 30 80
500	1/2	IN	Standard	AL	Alluminum	х	Ν	NBR	Ν	NBR	Z	PE UHMW	т	PTFE			3K 40 90
				SS	AISI 316	Х	HT	Keyflex®+PTFE			Р	PP					50 6K 100
							MT	Santoprene®+PTFE									60 70

Only ATEX Zone 2 - (1) Available on request - Standard connections scheme

DDA 50 C (1/2")



3 Diaphragm

- 4 Air pneumatic distrubutor

- 8 Suction manifold

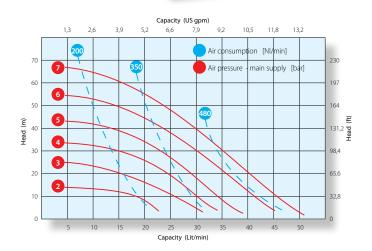
Major applications:

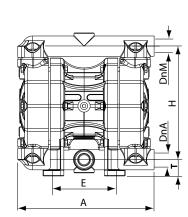
Ink for flexographic and traditional printing. Painting application and appliances. Industrial washing and de greasing. Fluid transfer from drums. Transfer of restricted quantities of fluids.

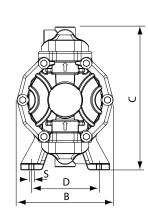
table 9

7

Zone 2







Technical Dat	ta
Max. capacity	50 l/min
Max. head	70 m
Air Inlet	1/4" BSP
Suction Lift	5 m
Solids pass	3 mm
Max. viscosity (positive suction)	10.000 cP
Pump Materia	ıls
WR - Polypropylene + glass fibre (GFR-	PP)
FC - Polyvinylidene fluoride + carbon f	ibre (CFF-PVDF)
DF - Polyvinylidene fluoride (PVDF)	
AL - Aluminum	
SS - SUS 316	

table 10

	Plas	stic	Metal					
[mm]	WR	FC - DF	AL	SS				
А	222	222	225	225				
В	156	156	156	156 230 110				
С	233	233	230					
D	110	110	110					
E	110	110	110	110 183				
н	185	185	183					
S	7	7	7	7				
Т	26,5	26,5	25,5	25,5				
Weight [kg]	4	4,5	5	6				
Connections		Threads (1)					
DnA = DnM	1/2″	1/2″	1/2″	1/2″				

DDA 50 - 75 - 100 C - 100 - 125 - 150 - 200

The range of pumps with sizes from 1/2" to 2" offers increased flow compared to common pumps of the same size. This translates in economical advantage for a smaller and less expensive pump can be applied to deliver same performances or in a technical advantage for by same size same performances are delivered at a lesser speed and consequent reduced mechanical stress and wear of all parts. For mentioned reasons the user enjoys a longer operational life, lesser LCC (Life Cycle Cost) and devices with less vibration and attenuated noise compared to conventional pumps.

PNEUMATIC DISTRIBUTOR SYSTEM ARGAL

is made up by:

- Unbalanced air distributor system with pneumatic air assistance.
- Pilot spool coaxial to the rod connecting the diaphragms.
- In built by directional air flow regulator to diaphragms' air chambers.
- Pneumatic signal's management system.

DESCRIPTION OF THE SYSTEM

The unbalanced air distributor, combined with the command valve realises a system with intrinsic stall free characteristics.

In details the pilot spool supplies or cuts off the pressurised air command to the distributor only at the end of each of its strokes.

This arrangement prevents the pilot spool to generate ambiguous commands even at very low pumping speed or low air supply pressures or even with a shut off delivery valve, which typically happens to less sophisticate distributors which in such conditions easily stall.

PUMP CONFIGURATION


ARGAL AODD pumps are available in two version **N**ormal and **P**rogress. Both version are designed an pre set for following options:

- "Two in one" delivery manifold;
- Detection of cycles with normalised probe;
- Extra low pressure operation with actuation circuit of diaphragms independent from pilot command circuit;
- Pneumatic signals in response of the end of run positions of the diaphragms;
- Adaptors to feed air chambers from external source.
- Submersible configuration.

Short description.

It is possible to feed the actuation circuit and the pilot circuit of the distributor with air at different pressures; this allows to deliver the fluid at very low pressures variable at will and always controllable from the outside of the pump without the risk to stall the distributor because of insufficient air command pressure. The actuation circuit (that distributes pressurised air in the chamber of the diaphragms) fed with air at low pressure, offers performances ideal to fine dose fluids and supply devices operating at low fluid pressure (as spraying guns).

Other connections provide pneumatic signals in correspondence of the extreme positions of the diaphragms. These connections fitted with simple adaptors ease the installation of pneumatic or electric cycle counting devices also adequate to ATEX classified areas if provided with adequate electrical transducers. All pumps are pre set to these functions by connections located in a dedicate space close by to the air distributors' exhaust cover.



PROGRESS VERSION

All the pump models can be fitted with an integrated control dial distribution valve easily adjustable to set the device on pre set positions optimised to pump problematic fluids as liquids laden with solids or very viscous.

This in built regulator device is valuable for, either at the installation or at later times allows, by selecting the best set up, to fine tune the pump to the specific application thus reducing significantly the air consumption of the pump and its overall efficiency and flexibility.


PADS: THE NEW AIR DISTRIBUTOR AND REGULATOR

To enrich this new series of Argal pumps with new features we introduced in its pneumatic distributor a bidirectional valve; this valve controls the airflow during the pressurisation and de pressurisation of the chamber behind the diaphragms.

Conventional AODD pumps deploy only one air valve applied along the air supply line of the pump (or built in the pump) to control the pressurisation of the air chambers while the release of the pressurised air once stroke is concluded is not controlled and the discharge is rather violent and transmits to the liquid pumped pulsations.

The by directional valve integrated in the central casing of Argal pumps effectively controls both pressurisation and de pressurisation of the air chambers: the flow of the liquid delivered is still impulsive but amplitude of pulsations are significantly smaller and pump operations are easier to be

ASTRA - AODD Pumps Range



OPTIONALS Batch dosing system.

Pneumatic cycle counter contained in a waterproof box actuates an air operated double diaphragm pump for a pre settable number of cycles; simple, economical and effective device that coupled to an air operated double diaphragm delivers a full pneumatic batch dosing system.

Electronic batch dosing system.

Electronic cycle counter instead of pneumatic compliant to ATEX regulation. Cycle counter with on/off switch output. Compact transducer to be installed at the foreseen pumps' connector delivers to cycle counter on /off signal.

Electric cycle counter

Compact transducer installable on a foreseen connection of the pump delivers on/off switch signal at any pumping cycle; this signal can be utilized as input for a remote cycle counter device that coupled to the air operated double diaphragm pump may constitute a simple and effective dosing system.

Electric cycle counter.

Electric cycle counter for classified areas. Delivers the same functions of the on/off cycle counter dosing system above described but the transducer is an ATEX classified electronic probe to be installed on the pump by a dedicated adaptor. **Pulsation dampener** (see page 22, 23).









ACCESSORIES

Air regulator kit. Pneumantic and electric control valves. Connector flange kit. Shock adsorber kit for pumps. Flexible connections kit. Valve adaptors made of pp, pvdf, inox. Stainless steel trolley for pumps.

DDA 50 - 75 - 100 C 1/2" - 3/4" 1"_



Zone 2

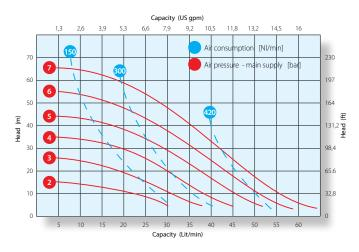
						table 11
DDA 50 N WR X zone 2 WR X zone 2	M -	т —	P	N	G	20

	MODEL				MATERIALS									CONNECTIONS														
coD.	SIZE	COD.	DISTRIBUTOR							DISTRIBUTOR	DISTRIBUTOR	DISTRIBUTOR	DISTRIBUTOR	COD.	FLUID	X zone 1	COD.	DIAPHRAGMS	COD.	BALLS	COD.	SEATS	cod.	O-Rings	cob.	ТҮРЕ	SCHE	ME
Ŭ	S			B	CHAMBER	АТЕХ	Ŭ		Ŭ		Ŭ		Ŭ	•	Ŭ		COD											
50	1./2//			WR	GFR-PP	Х	н	Keyflex®	т	PTFE 2	К	PVDF	D	EPDM	G	Thread BSP	10 10	7 H										
50	1/2″	Ν	Standard	FC	CFF-PVDF	Х	м	Santoprene®	s	AISI 316 SS	S	AISI 316	v	FKM	N	Thread NPT	1K 1H	8 H										
75	2/4"			DF	PVDF		D	EPDM	D	EPDM	Α	Alluminum	Ν	NBR	Т	Thread (1)	20 30	80										
	3/4″			AL	Alluminum	Х	Ν	NBR	Ν	NBR	Z	PE UHMW	т	PTFE			3K 40	90										
100	1″	Р	Progress	SS	AISI 316	Х	HT	Keyflex*+PTFE									50 6 K	10 0										
100 C	'						МТ	Santoprene®+PTFE									60 70											

2 Only ATEX Zone 2 - (1) Available on request - • Standard connections scheme

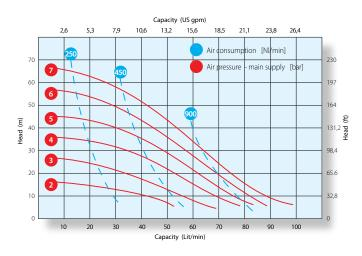
ASTRA - AODD Pumps Range ARCAL 11

DDA 50 (1/2")

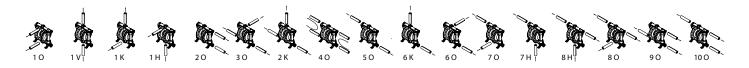


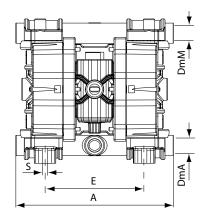
Technical Data								
Max. capacity	65 l/min							
Max. head	70 m							
Air Inlet	3/8" BSP							
Suction Lift	6 m							
Max. Solids	3,5 mm							
Max. viscosity (positive suction)	10.000 cP							
Pump Materia	ls							
WR - Polypropylene + glass fibre (GFR-I	PP)							
FC - Polyvinylidene fluoride + carbon fi	bre (CFF-PVDF)							
DF - Polyvinylidene fluoride (PVDF)								
AL - Aluminum								
SS - SUS 316								

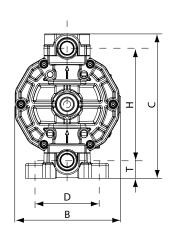
DDA 75 (3/4") DDA 100C (1")_



Technical Dat	ta						
Max. capacity	100 l/min						
Max. head	70 m						
Air Inlet	3/8" BSP						
Suction Lift	6 m						
Max. Solids	3,5 mm						
Max. viscosity (positive suction)	10.000 cP						
Pump Materia	als						
WR - Polypropylene + glass fibre (GFR-	PP)						
FC - Polyvinylidene fluoride + carbon f	îbre (CFF-PVDF)						
DF - Polyvinylidene fluoride (PVDF)							
AL - Aluminum (not available for 100C)							
SS - SUS 316 (not available for 100C)							







DIMENSIONS									ta	ble 14	
			Pla	stic				Ме	tal		
		WR		F	C - D	F	A	L	SS		
[mm]	50	75	100C	50	75	100C	50	75	50	75	
Α	26	65	291	26	65	290	26	55	24	17	
В	177				177		17	77	17	77	
с	246			246			24	16	249		
D	110			110			11	0	89		
E		167		167			16	57	176		
Н		189		189			18	39	185		
S		9			9			9	9		
Т		30			30		3	0	4	0	
Weight [kg]	6,5				7		7	7	(9	
Connections					Threads (1)						
DnA = DnM	1/2″	3/4″	1″	1/2″	3/4″	1″	1/2″	3/4″	1/2″	3/4″	
(1)	ISO-AI	NSI fla	nged c	onnec	tions	availab	le on r	equest			

table 13

DDA 100 - 125 1" - 1 1/4"_



Zone 2

		Μ	IODE	L	MATERIALS								CONNECTIONS						
200		SIZE	COD.	DISTRIBUTOR	COD.	FLUID	X zone 1	cod.	DIAPHRAGMS	oD.	BALLS	cod.	SEATS	cod.	O-Rings	oD.	TYPE	SCHEN	ΛE
C		S	Ŭ		Ŭ	CHAMBER	ATEX	Ŭ		Ŭ		Ŭ		Ŭ	5	Ŭ		COD	
					WR	GFR-PP	х	н	Keyflex®	т	PTFE 2	к	PVDF	D	EPDM	G	Thread BSP		
10	00	1″	Ν	Standard	FC	CFF-PVDF	х	м	Santoprene®	S	AISI 316	S	AISI 316	v	FKM	Ν	Thread NPT	1K 1H	8 H
					DF	PVDF		D	EPDM	D	EPDM	Α	Alluminum	Ν	NBR	I	Thread (1)	20 30	80
					AL	Alluminum	х	Ν	NBR	Ν	NBR	Z	PE UHMW	т	PTFE				
12	25 1	1/4″	Р	Progress	SS	AISI 316	Х	нт	Keyflex®+PTFE									50 6 K	10 0
								мт	Santoprene®+PTFE									60 70	

т

Ζ

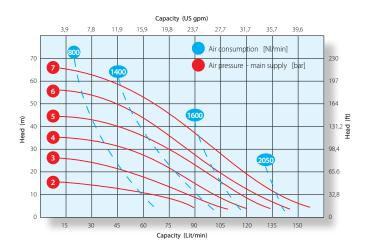
G

Μ

Only ATEX Zone 2 - (1) Available on request -
Standard connections scheme

ASTRA - AODD Pumps Range ARCAL 13

DDA 100 (1")_



Technical Data								
Max. capacity	165 l/min							
Max. head	70 m							
Air Inlet	1/2" BSP							
Suction Lift	6 m							
Max. Solids	7,5 mm							
Max. viscosity (positive suction)	15.000 cP							
Pump Materials								
WR - Polypropylene + glass fibre (GFR-PP)								
FC - Polyvinylidene fluoride + carbon fibre (Cf	F-PVDF)							
DF - Polyvinylidene fluoride (PVDF)								
AL - Aluminum								
SS - SUS 316								

DDA 125 (11/4")

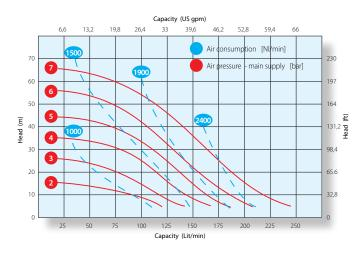
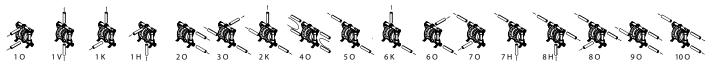
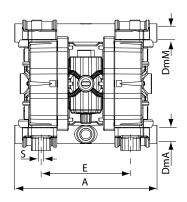
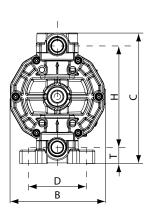


	table 17								
Technical Data									
Max. capacity	250 l/min								
Max. head	70 m								
Air Inlet	1/2" BSP								
Suction Lift	6 m								
Max. Solids	7,5 mm								
Max. viscosity (positive suction)	15.000 cP								
Pump Materials									
WR - Polypropylene + glass fibre (GFR-PP)									
FC - Polyvinylidene fluoride + carbon fibre	(CFF-PVDF)								
DF - Polyvinylidene fluoride (PVDF)									
AL - Aluminum	AL - Aluminum								
SS - SUS 316									







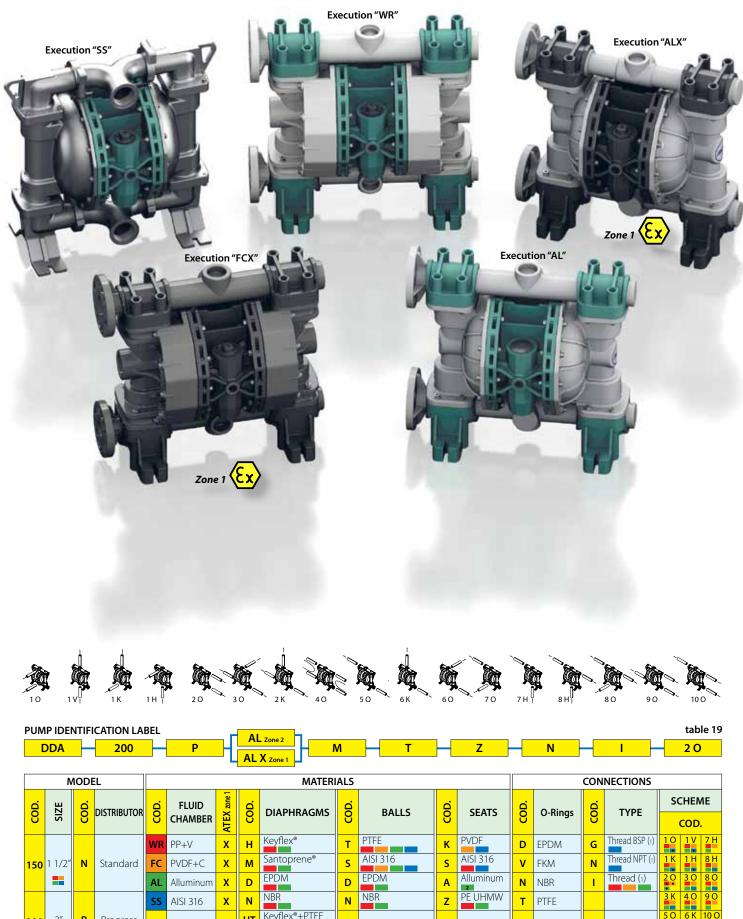
DIMENSIONS

table 18

							·	able to		
		Thermo	oplastic		Metallic					
	V	/R	FC ·	DF	A	L	SS			
[mm]	100	125	100	125	100	125	100	125		
Α	3	70	37	70	3	70	3.	59		
В	2	22	22	22	2	22	2	22		
C	3	65	36	55	3	70	34	48		
D	1	55	1:	55	1:	55	129			
E	2	31	23	31	2	31	254			
н	2	92	29	92	29	92	272			
S		9		9	(9	9			
Т	3	39	3	9	3	9	4	6		
Weight [kg]	1	5	1	6	1	6	20			
Connections				Threa	nds (1)					
DnA = DnM	DnA = DnM 1" 1 1/4" 1" 1		1 1/4″	1″	1 1/4″	1″	1 1/4″			
(1) ISC	-ANSI fla	inged co	onnectio	ons avail	able on	request				

table 16

DDA 150 - 200 11/2" - 2"



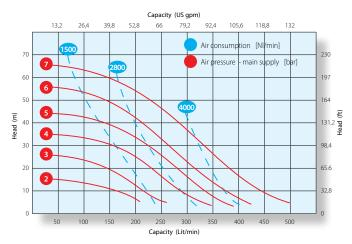
Zone 2

							4												
					WR	PP+V	Х	н	Keyflex®	Т	PTFE	К	PVDF	D	EPDM	G	Thread BSP (1)	10	
1	50	1 1/2″	Ν	Standard	FC	PVDF+C	Х	м	Santoprene®	S	AISI 316	S	AISI 316	v	FKM	Ν	Thread NPT (1)	1 K	1
					AL	Alluminum	Х	D	EPDM	D	EPDM	Α	Alluminum	N	NBR	Т	Thread (1)	20	3
					SS	AISI 316	Х	N	NBR	N	NBR	Z	PE UHMW	т	PTFE			3 K	4
2	00	2″	Р	Progress				нт	Keyflex®+PTFE									50	6
								мт	Santoprene®+PTFE									60	7

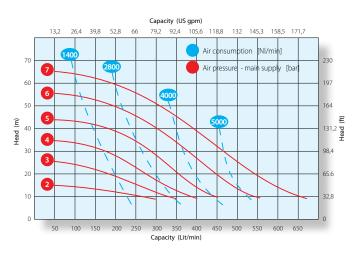
Only ATEX Zone 2 - (1) Available on request - Standard connections scheme

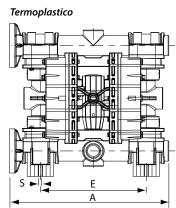
ASTRA - AODD Pumps Range

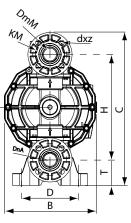
DDA 150 (11/2")_

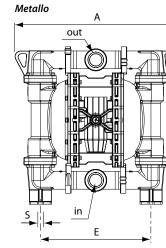


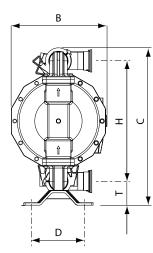
DDA 200 (2")











Technical Data								
Max. capacity	500 l/min							
Max. head	70 m							
Air Inlet	3/4" BSP							
Suction Lift	6 m							
Max. Solids	8,5 mm							
Max. viscosity (positive suction)	40.000 cP							
Pump Materials								
WR - Polypropylene + glass fibre (GFR-PP)								
FC - Polyvinylidene fluoride + carbon fibre (CFF-PVDF)								
AL - Aluminum								
SS - SUS 316								

table 21

Technical Data									
Max. capacity	680 l/min								
Max. head	70 m								
Air Inlet	3/4" BSP								
Suction Lift	6 m								
Max. Solids	8,5 mm								
Max. viscosity (positive suction)	50.000 cP								
Pump Materials									
WR - Polypropylene + glass fibre (GFR-PP)									
FC - Polyvinylidene fluoride + carbon fibre (CFF-PVDF)								
AL - Aluminum									
SS - SUS 316									

DIMENSIONS

table 22

			Thermo	oplastic			Met	allic			
		W	WR FC - DF			A	L	SS			
[m	m]	150	200	150	200	150	200	150	200		
ŀ	4	59	95	59	95	59	95	582			
E	3	34	10	34	10	34	15	34	ŀ5		
(2	565	572	565	572	568	572	56	57		
[)	2	3	2	3	2	13	20)3		
E		39	96	36	59	39	96	39	9		
ŀ	4	39	94	39	94	39	94	434			
9	5	12	2,5	12	2,5	12	2,5	12,5			
٦	Г	9	5	9	5	9	5	86			
Weigh	nt [kg]	3	0	3	5	35	36	58	60		
Conne	ections			Flang	ed (1)			Thread	Threaded (2)		
DnA =	DnM	1 1/2″	2″	1 1/2″	2″	1 1/2″	2″	1 1/2″	2″		
км	iso	110	125	110	125	110	125		,		
L (VI	ansi	18x4	18x4	18x4	18x4	18x4	18x4	/			
	iso		iso 98		98 121		98 121		121	,	
dxz	ansi	16x4	19x4	16x4	19x4	16x4	19x4	/			
(1) Availa	ble thread	s conne	ections	- (²) ava	ilable IS	SO-ANS	I flange	conne	ctions		



table 20

2P

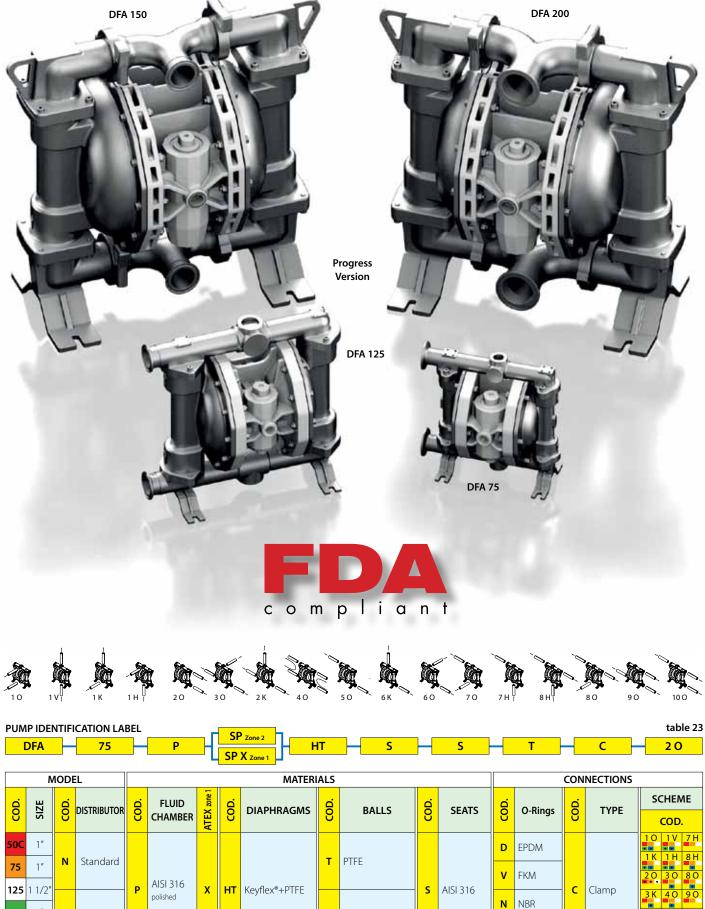
 $(\mathbb{C}$



Zone 2

10 0

T PTFE



S AISI 316

• Standard connections scheme

Ρ

Progress

150 2"

200 2 1/2'

DFA 75 - 125 - 150 - 200 1" - 11/2" - 2" - 21/2"



ASTRAFOOD "DFA" serie thanks to their characteristics and design can be applied for the transfer of fluids deployed in industries as food, the cosmetics, pharmaceuticals, or chemical additives, beverages, dairy, biotechnologies, medical appliances, paint and in all those applications were a quick release clam connection is required or appreciated. Usually are used to transfer or to remove the products from the mixing contains or storage basins or to pack them in bottles or similar containers.

The air operated double diaphragm pumps ASTRAFOOD are constructed with materials compliant to FDA regulation, wet parts of electro polished SUS 316 with surface finish to 125 Ra (average 2,7 μ m) (centre line average height 2,7 μ m) and PTFE, both certified for food applications.

All ASTRAFOOD pumps comply to ATEX, Zona 2, regulation and are adequate to operate in areas with atmosphere potentially explosive and, with the variant of the conductive executions can operate also in areas classified as ATEX Zone 1.

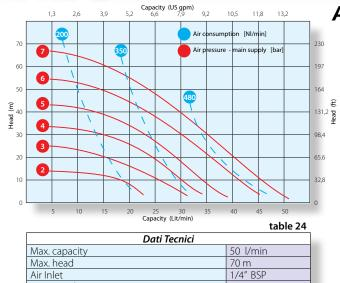
These pumps are capable to pump fluids with very high viscosity and temperature up to 95°C.

All other constructive and functional characteristics are equal to those of the ASTRA pumps described at page 9 and 10 of this catalogue.

ASTRAFOOD are available in the **N**ormal or **P**rogress version with the air distributor equipped with the original "Performance regulation valve"

Zone 2 (Ex)

18 ARCAL ASTRA - AODD Pumps Range



<u>5 m</u> 3 mm

6 Kg 10.000 cP

Suction Lift Max. Solids

Max. viscosity (positive suction)

Weight

Astrafood DFA 50C (1")



Astrafood DFA 75 (1")

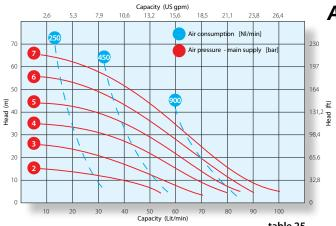
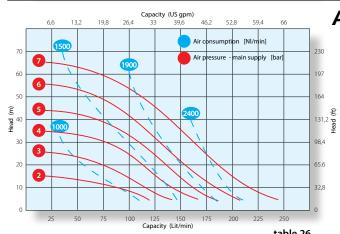


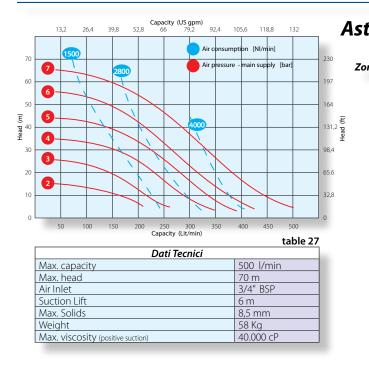
	table 25								
Dati Tecnici									
Max. capacity	100 l/min								
Max. head	70 m								
Air Inlet	1/2" BSP								
Suction Lift	6 m								
Max. Solids	3,5 mm								
Weight	9 Kg								
Max. viscosity (positive suction)	10.000 cP								

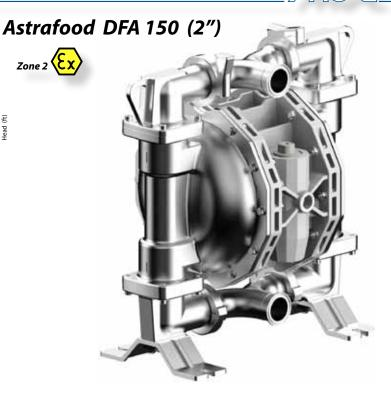


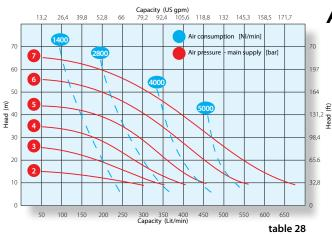
	Lable 20				
Dati Tecnici					
Max. capacity	250 l/min				
Max. head	70 m				
Air Inlet	1/2" BSP				
Suction Lift	6 m				
Max. Solids	7,5 mm				
Weight	20 Kg				
Max. viscosity (positive suction)	15.000 cP				







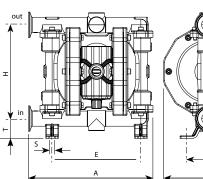


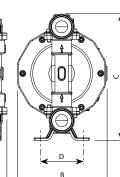


Dati Tecnici				
Max. capacity	680 l/min			
Max. head	70 m			
Air Inlet	3/4" BSP			
Suction Lift	6 m			
Max. Solids	8,5 mm			
Weight	60 Kg			
Max. viscosity (positive suction)	50.000 cP			

Zone 2 Ex



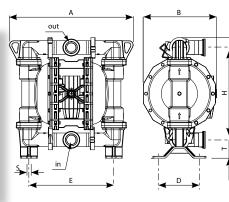




DIMENSIONS

	SP							
[mm]	50C	75	125	150	200			
Α	225	247	359	582	582			
В	156	177	222	345	345			
С	230	249	348	567	567			
D	110	89	129	203	203			
E	110	176	254	399	399			
н	183	185	272	434	434			
S	7	9	9	12.5	12.5			
Т	25,5	40	40	40	46			
Connectiuons	Clamp*	Clamp*	Clamp*	Clamp*	Clamp*			
in / out	1″	1″	1 1/2″	2″	2 1/2"			
(*) Threaded connections available on request								

table 29



SELENE - pneumatic pulsation dampeners _

CHARACTERISTICS AND ADVANTAGES

The range of **SELENE** flow pulsation dampeners exploits a new technology which minimises the pulsation typical of the flow delivered by air operated double diaphragm pumps. All volumetric pumps as dosing pumps with double diaphragm or plumber piston generate pulsations from their pumping alternative motion and hydraulic shocks potentially capable to damage the complete device.

The pulsation dampeners Selene are mounted on the line where the liquid is delivered and reduce drastically pulsation, liquid hammers and vibration of the pump.

The dampener needs its source of pressurised air supply. Its use is advised when the hydraulic circuit the pump suffers peaks of pressure, thermal expansions, sudden starts add stops or fast valve shut offs of delivery valves.

SELENE dampeners are "active" and do no need tuning or pre loading for they are self adaptive; their can dampen the amplitude of the pulsations up to 90% of their max. amplitude.

Dampener require a minimal maintenance and are available in the same construction materials of the liquid chambers and diaphragms for thermoplastic pumps and in stainless steel SUS 316 for the metallic versions.

For aluminum made pumps the SELENE dampeners are constructed in PPS (Ryton®).

SELENE dampeners are available in ATEX compliant version and are adequate to operate in areas at risk of explosion areas classified as Atex Zone 1.

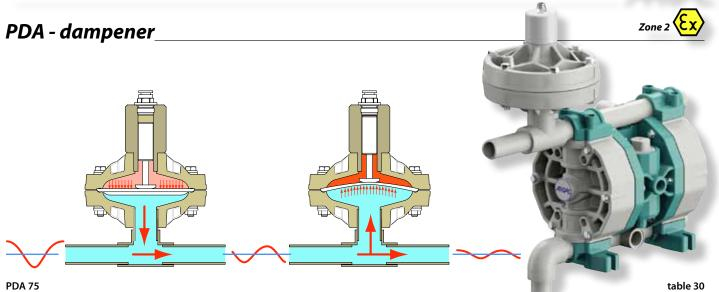
The major advantages of the Selene dampener are:

Zone 1

Zone 2

- Stabilizes the flow generated by volumetric pumps
- Reduces significantly the vibrations
- Reduces liquid hammers
- Prevents potentially damaging pressure peaks
- Reduces significantly the noise of the system
- Protects the appliances connected along the same hydraulic line
- Reduces the maintenance cost of the plant
- Increases global productivity
- Is adequate to operate with liquids viscous or laden with solids.

Ryton® is a trade mark registered by Chevron Phillips



Technical Data			Materials	Applicability
Inlet / outlet	3/4"		WR - Polypropylene + glass fibre (GFR-PP)	DDA 25R
Air connection	3/8"]	FC - Polyvinylidene fluoride + carbon fibre (CFF-PVDF)	DDA 38R
Air exhaust plug	1/4″]	DF - Polyvinylidene fluoride (PVDF)	DDA 50R
Max pressure	7 bar	1	DL - Polyoxymethylene (POMc)	
Dimension	ø 120 x 125 mm	1	SS - AISI 316	
			SP - AISI 316 polished	

PDA 100

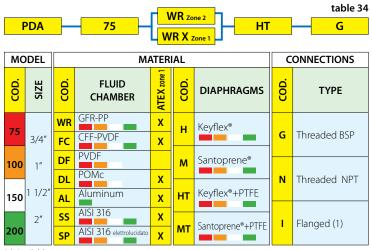
PDA 100				table 31
Techn	nical Data		Materials	Applicability
Inlet / outlet	1″]	WR - Polypropylene + glass fibre (GFR-PP)	DDA 50C
Air connection	1/2″		FC - Polyvinylidene fluoride + carbon fibre (CFF-PVDF)	DDA 50
Air exhaust plug	1/4″]	DF - Polyvinylidene fluoride (PVDF)	DDA 75
Max pressure	7 bar		DL - Polyoxymethylene (POMc)	DDA 100C
Dimension	ø 182 x 175 mm]	SS - AISI 316	
]	SP - AISI 316 polished	

PDA 150

PDA 150			table 32
Technie	cal Data	Materials	Applicability
Inlet / outlet	1 1/2"	WR - Polypropylene + glass fibre (GFR-PP)	DDA 100
Air connection	3/8"	FC - Polyvinylidene fluoride + carbon fibre (CFF-PVDF)	DDA 125
Air exhaust plug	1/4"	DF - Polyvinylidene fluoride (PVDF)	
Max pressure	7 bar	DL - Polyoxymethylene (POMc)	
Dimension	ø 231 x 252 mm	SS - AISI 316	
		SP - AISI 316 elettrolucidato	

PDA 200

Technical Data		Materials	Applicability	
Inlet / outlet	2″	WR - Polypropylene + glass fibre (GFR-PP)	DDA 150	
Air connection	1/2″	FC - Polyvinylidene fluoride + carbon fibre (CFF-PVDF)	DDA 200	
Air exhaust plug	1/2"	AL - Aluminum		
Max pressure	7 bar	SS - AISI 316		
Dimension	ø 350 x 405 mm	SP - AISI 316 polished		



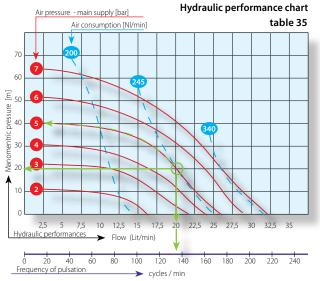
4D/C

ASTRA - AODD Pumps Range

21

table 33

(1) Available on request



Instructions for the choice of the Astra pumps

Duty point – example: Flow 20 l/min - Manomentric pressure 20 m.

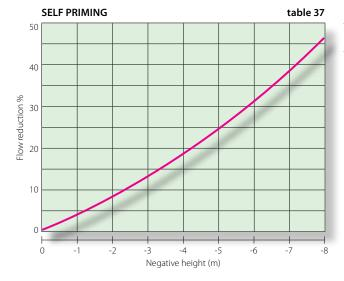
- Air pressure main supply: 5 bar
- Air consumption: 245 NI/min

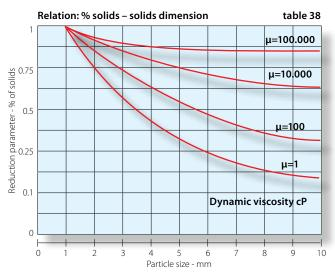
22

• Frequency of cycles: 135 cicli/min

Air supply table 36					
Air consumption	Pump intake air pipe external Ø	Air compressor adsorbed power (approx.)			
NI / min	mm	HP			
50	6	0.5			
100	6	1			
200	6	2			
250	8	2.5			
350	8	3.5			
450	8	4.5			
550	8	5.5			
850	10	8.5			
1000	10	10			
1500	12	15			
2000	12	20			
3500	12	30			
4000	15	40			

The power truly adsorbed by the air compressor its appreciatively = 70% of the value indicated in the table





To lift the liquid from a negative height reduces the flow of the pump as in standard circumstances (flooded suction).

The max. negative head is a function of:

characteristics of the plant (hydraulic losses);

physical characteristics of the fluid (density, viscosity, boiling point); differential pressure exerted on the diaphragms as between the fluid side of the priming diaphragm and the air side of opposite diaphragm.

The admissible dimension of solids in suspension depends by:

- DN of the pump (max. valve passage),

- Viscosity of the fluid.

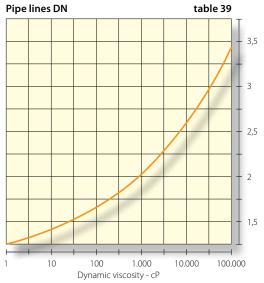
Dimension limits the admissible % concentration of solids in suspension.

Solid particles of larger dimension reduce significantly the max admissible % of solids in suspension if the liquid is low viscosity but do not reduce it much if the liquid is of high viscosity.

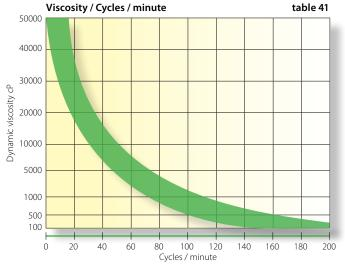
23

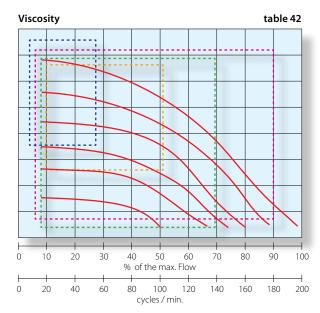
Viscous fluids

If the fluid is viscous increase the section (diameter) of the pipe lines by the multiply coefficient reported.



Multiply coefficient for pipe line diameter referred to a non viscous fluid and constant hydraulic losses.





Food indust	ry	Cosmetic Pharmaceutical industry Various Industries			stries	
Product	сP	Product	сP	Product	сP	
Butter	50000	Yoothpaste	5000	Oil SAE70	18000	
Whipped acid cream	13000	Gel	2000	Pater pul	15000	
Mayonnaise	6000	Glycerine	1400	in water	15000	
	1500	Shampoo	250	Barbotine	2000	
Honey				Grease lubr.	2000	
Marmalade	<1000			Mineral oil	800	
Tomato sauce	180			Oil SAE30	350	
Yogurt	100			Varnish	300	
Olive Oil	100					

Viscosity is an important parameter to select the right pump for the application. Viscosity is measured in Centipoise - cP

As a general indication assume that;

the more viscous the liquid is, the lower is the n° of cycles per minute it has to be pumped at:

(cycles per minute = complete cycle of a single diaphragm).

Viscosity of moving fluids can be constant or variable: Fluids with variable viscosity will be pumped within the limits of flow and head inscribed by border line relevant to the specific viscosity characteristic as shown in the attached diagram chart.

Not viscous fluids (1 < μ < 10)

(water, acid solutions, basic solutions, organic solvents).

• Fluids with constant viscosity

(sulphuric acid, sodium hydroxide, oil, acetyl ethanolamine, glycerine, toothpaste, mayonnaise, margarine, slurries).

- Fluids with increasing viscosity (corn starch, siliconic oils, row sugar, colloidal dispersion, whipped cream).
- Fluids with decreasing viscosity (paper pulp in water, acrylic paint, latex, blood, ketchup,

jellified enamels, jellified hydro carbons, lip gloss).

